

Ontario Provincial Police

Grey Bruce Detachment

Interim Detachment Commander Debra Anderson

Report for the Southgate Police Services Board

July 2021

This report covers the period from May 1st, 2021 to June 30th, 2021



Table of Contents

| Grey Bruce Auxiliary Unit | 3 |
|--|----|
| Auxiliary Unit Statistics | |
| Auxiliary Unit Activities | |
| Auxiliary Unit Staffing | |
| Auxiliary Unit Retirement | |
| Crime Unit | |
| Community Street Crime Unit | 6 |
| School / Community Services | |
| Court Case Management / Part-Time Unit | 10 |
| Court Bureau | 10 |
| Part time Unit | 11 |
| Media | 12 |
| May 2021 Report | 12 |
| June 2021 Report | 13 |
| #GreyBruceOPP | 14 |
| Training | 15 |
| News Release | 15 |
| Action Plan | |



Grey Bruce Auxiliary Unit

Grey Bruce CSCU Police Services Board Report – May & June 2021 Unit Commander: Auxiliary Staff Sergeant Thomas BUCKLEY

Liaison: Provincial Constable Shaun HIERLIHY

Auxiliary Unit Statistics

Active Members: 10Authorized Strength: 17

Auxiliary Unit Activities

- With the relaxing of restrictions 148.5 hours were volunteered by our Auxiliary members in the month of June.
- 25.5 hours were dedicated to the Speed Spy in the month of June (moving/installing).

Auxiliary Unit Staffing

No current updates on recruiting as we have several vacancies. One applicant
who was to be in a class cancelled by COVID has withdrawn due to his family
expanding. Currently waiting on further direction from the program office on any
pending applicants.

Auxiliary Unit Retirement

 Auxiliary Sgt. Cathy Brown has retired after volunteering for 20 years. Cathy began her Auxiliary career with the North Grey Auxiliary unit and continued with the Grey Bruce Unit.



Grey Bruce CSCU Police Services Board Report – April & May 2021 Supervisor: Detective Sergeant Byron SCHWASS

The Grey Bruce County Crime Unit (6 Detectives) led, assisted or managed over 47 Benchmark Occurrences from April 1st to May 31st 2021.

These include 16 Sudden Death investigations (two of which are suspected opiate overdoses), 8 sexual assaults, a Human Trafficking incident, two online Child Exploitation incidents and assisted uniform personnel on a single day violent crime spree resulting in three charges of Robbery with Violence, 11 counts of assault, or assault with a weapon, and numerous Theft Over and Driving Charges.

Grey Bruce CSCU Police Services Board Report – June 2021 Supervisor: Detective Sergeant Byron SCHWASS

The Grey Bruce County Crime Unit (6 Detectives) led, assisted, or managed 40 Benchmark Occurrences from June 1st to June 30th, 2021.

This includes 12 Sudden Death investigations, five sexual assaults, two online Child Exploitation investigations, two Criminal Harassment investigations, as well as assisting other Major Crime Units with investigations/statements, and providing guidance to uniform personnel on criminal investigations.

The Grey Bruce Major Crime Unit continues to follow up leads, prepare for court, and investigate several ongoing Homicides which fall under the direction of OPP Criminal Investigations Branch (CIB). SPRUNG Homicide (Meaford), SOLOMON Homicide (Saugeen First Nation), JACKSON attempt murder (North Bruce Peninsula), and the CHISAR homicide. *D/Sgt and 2 DCs currently partnered with Hamilton Police Service on this. (Found Human Remains, Southgate). One D/C is also preparing for the murder trial of Nolan PANCHYSHYN.



All National and Ontario Sex Offenders, Hate Crime / Extremism Investigations and High Risk to re-offend Offenders and High Risk Domestic Violence Offenders continue to be managed by the Grey Bruce County Crime Unit.



Community Street Crime Unit

Grey Bruce CSCU Police Services Board Report – April 2021 Detective Constable Matt STARZECKI

The Grey Bruce CSCU continues to focus on drug trafficking and property offences as its focus. They continue to employ various investigative strategies and liaise with outside agencies and units in an effort to curb the drug flow into Grey and Bruce and as a result, curb the property offences directly associated with the drug use and distribution. The CSCU has executed drug warrants across the region while investigating cocaine, methamphetamine and fentanyl trafficking. Some warrant executions require the support of other units including the Emergency Response Team and the Tactics and Rescue Unit. In light of the opioid epidemic and some recent significant events of opioid poisoning in the community ongoing investigations focus on preventing these drugs from reaching vulnerable users.

Additionally, specialized training and equipment allowed the CSCU to immediately support local criminal investigations including an Attempt Murder in Tobermory. The specialized training available at a local level proves invaluable when drawing assets from other parts of the province would delay investigative progress and potentially the apprehension of suspects.

Acting Detective Sergeant Jeff DUDLEY has joined the CSCU as a team leader on a temporary assignment. A/DS DUDLEY brings a wealth of knowledge to the team having years of experience in Drug Enforcement and Intelligence. His presence is appreciated as he brings new ideas and strategies for co-ordinating drug and property crime enforcement.

Grey Bruce CSCU Police Services Board Report – May & June 2021 Acting Detective Sergeant DUDLEY

Over the last 2 months Grey Bruce CSCU has been busy with numerous drug trafficking and property offence investigations. In particular in June CSCU executed a search warrant for an indoor and outdoor cannabis marihuana grow. This required a great deal of resources including TRU, ERT, K9, Aviation, several CSCU teams, the Provincial cannabis enforcement team, hydro, the Municipality, Municipal By-law, fire,



and building inspectors. The total value of the property seized is approximately \$12,150,830.

In June members of the Grey Bruce and Huron Perth Street Crime Unit assisted Grey Bruce County Crime Unit executing a warrant for an address located in Northern Bruce Peninsula. Police searched the residence and located; 20 x edged weapons, a compound bow with 9 arrows, 2 x pellet pistols, 5 Molotov cocktails, 1 x .308 rifle, 1x black pellet rifle, 2 x rifle magazines, 577 x .22 cal live rounds of ammunition, 13 x 30/30 live rounds of ammunition and 5 x rounds of shot gun ammunition.

In June CSCU assisted uniformed officers with a motor vehicle collision that resulted in the seizure of weapons and drugs. 227 grams of cocaine, 70 grams of psilocybin (magic mushrooms), 18.1 grams of fentanyl, 16.9 grams of methamphetamine, 18 unknown pills, 181 Xanax pills, 29 lorazepam, 43 Clorazepam, packaging material, a cell phone, 4 airsoft pistols, 1 air soft rifle and a loaded handgun. Total street value of the drugs are an estimated \$23,289 and the estimated street value of the property is \$4500. This was an excellent team effort with CSCU and frontline officers.

During this time CSCU also assisted with the takedown of other CSCU investigations in the Province. This includes multi-jurisdictional investigations, locally lead initiatives and targeted enforcement. During the remainder of the quarter Grey Bruce CSCU continues to work on detachment initiatives and priorities with-in Grey Bruce County.



School / Community Services

Grey Bruce CSO Police Services Board Report – May & June 2021 Provincial Constable Nicholas WILSON Media Relations Officer, Grey Bruce OPP

Community Services:

- ➤ Met with students who prepared video for detachment hand delivered OPP swag.
- Participated in monthly crime meeting with all neighboring police forces.
- Attended road safety meetings with the Ministry of Transportation. Met with Ministry of Transportation to stake out and post signage in hotspots on highway 10 for road safety.
- > Assisted local fire department in Grey Highlands with large grass fire.
- Assisted with serving summons and subpoenas for Owen Sound Court.
- Assisted Elderly man in obtaining mental health services for ongoing issues he was facing in the community.
- Attended committee meetings for "Age Friendly Grey Bruce"
- ➤ Attended committee meetings for "Grey Bruce Local Immigration Partnership"
- ➤ Attended a meeting with "James Special Services" who are contracted to conduct By-Law enforcement in South Bruce. Details for their contract obtained and distributed to detachment so that members may utilize them to their full potential.
- Attended Indigenous Awareness seminars offered at the Wiarton OPP Detachment
- ➤ Initial officer for a violent mental health call in Wiarton. Resources utilized to bring a peaceful resolution to a violent male having mental health episode at Community Living house.
- Completed STAR Situation Table Online Course.



- ➤ Attended STAR Situation Table Zoom Training Course.
- Assisted the Salvation Army in Wiarton by preparing 275 goodie bags for children that contain OPP items on safety and other key learning areas.
- Conducted Safety Plan Reviews with S/Sgt Heels for the new Georgian Bay Secondary School
- Organized and held Seniors Virtual Lunch and Learn for Grey Highlands, Southgate and West Grey.
- Conducted situation table review for an individual that had increasing calls for service. Did not meet threshold, however local resources being contacted and engaged.
- Assisted Community Street Crimes Unit with their execution of a large scale warrant operation.



Court Case Management / Part-Time Unit

Court Bureau

Grey Bruce CCM Police Services Board Report – April & May 2021 A/Administrative Sergeant Angie HASTINGS

Bails Processed: 25

Warrant Related Incidents: 16

Criminal Informations Prepared and Sworn: 51

Provincial Offences

Speeding – 112

Race/Stunt - 7

Other HTA - 92

CAIA – 14

CCA - 4

TTPA - 19

ROA/EMCPA - 6

Grey Bruce CCM Police Services Board Report – June 2021 A/Administrative Sergeant Angle HASTINGS

Bails Processed: 16

Warrant Related Incidents: 7

Criminal Informations prepared and submitted: 43

Provincial Offences

Speeding – 134

Race/Stunt - 9

Other HTA - 66

CAIA – 8

CCA - 4

TTPA - 3

LLA - 11

ROA/EMCPA - 1



- Grey County Provincial Offences Court remains closed due to COVID-19 and does not have an anticipated start date at this time.
- E-Ticketing has begun with the majority of the officers being trained by the end of April.
- Overnight bails are being conducted from the detachment by either audio or video. This has proven to be very successful and efficient

Part time Unit

"The part time unit is comprised of four officers whose primary responsibility are completing fingerprints for both criminal and civilian matters, serving court summons and subpoenas, and assisting with bail hearings and criminal proceedings".

Grey Bruce PT Unit Police Services Board Report – April & May 2021 A/Administrative Sergeant Angie HASTINGS

Summons and Subpoenas served: 61

Fingerprint appointments completed: 58 Criminal Prints, 49 Non-criminal prints

Grey Bruce PT Police Services Board Report – June 2021 A/Administrative Sergeant Angle HASTINGS

Summons and Subpoenas served: 25

Fingerprint appointments completed: 36 Criminal Prints, 16 Non-criminal prints



Provincial Constable Nicholas WILSON Media Relations Officer, Grey Bruce OPP

May 2021 Report

Media Relations:

- January 2021 media releases on OPP portal = 29;
- February 2021 media releases on OPP portal = 31;
- March 2021 media releases on OPP portal = 32;
- April 2021 media releases on OPP portal = 17;
- May 2021 media releases on OPP portal = 31
- > 2021 Year to date media releases on OPP portal = **140**;

Media Release Highlights

- Sudden death investigation (car over harbor wall in Owen Sound);
- Arson;
- Several Impaired driving releases, including collisions;
- Refusal to comply with Drug Recognition Expert demand;
- Several stunt drivers:
- Responded to several media inquiries from various news outlets, including CTV News, Global News and various other local news outlets;
- ➤ PC Wilson assisted Owen Sound Police and OPP Criminal Investigative Branch by coordinating all media releases pertaining to a homicide investigation.
- Filmed, edited, and finalized media videos pertaining to weeks such as Mental Health Week, and Police Week.



- ➤ PC Wilson prepared, filmed, edited and distributed road safety messages with the assistance of various community safety partners. Content was tailored towards driving behaviors observed and dealt with on Highway 6 in Northern Bruce Peninsula.
- Completed several social media posts regarding incidents & public safety messages on OPP Twitter and OPP Facebook accounts;
- Assisted command staff in preparing speeches for the Cadets Canada graduation ceremony in Owen Sound
- ➤ PC Wilson assisted Owen Sound Police and OPP Criminal Investigative Branch by coordinating all media releases pertaining to a homicide investigation.

June 2021 Report

Media Relations:

- January 2021 media releases on OPP portal = 29;
- February 2021 media releases on OPP portal = 31;
- March 2021 media releases on OPP portal = 32;
- April 2021 media releases on OPP portal = 17;
- May 2021 media releases on OPP portal = 31
- June 2021 media releases on OPP portal = 30
- 2021 Year to date media releases on OPP portal = 170;

Media Release Highlights

- Media relations conducted for double fatal drowning in Northern Bruce Peninsula
- Multiple releases posted regarding stunt driving and stunt driving safety.
- Multiple releases posted regarding impaired driving
- Material sent to West Region Headquarters regarding driving behaviors on Northern Bruce Peninsula – to be posted at a later date
- Liaised with multiple news agencies surrounding major occurrences in the area including the Northern Bruce Peninsula drowning and the Owen Sound Homicide



#GreyBruceOPP

The Ontario Provincial Police are active on the following social media platforms.

Visit @OPP_WR Twitter and @OPPWest Facebook pages for West Region content.

Search #GreyBruceOPP in Twitter or Facebook for detachment specific content.









Social Media Help Resources

- How to Sign Up with Twitter
- How to Follow People on Twitter
- How to Create a Facebook Account
- How to Follow a Facebook Page



Training

News Release

Beginning on May 25, 2021, the OPP will equip uniform members of the Haldimand Detachment, members of the OPP West Region Emergency Response Team (ERT) and members of the West Region Traffic Incident Management Enforcement (TIME) team with body-worn cameras. This study will help inform broader OPP implementation of new technologies in the future.

OPP officers participating in the evaluative study will have the body-worn camera in plain view, and the camera has lights and indicators showing it has been activated. Officers are trained to give notice as soon as reasonably possible that a body-worn camera is in operation.

OPP officers participating in the study will turn on the body-worn camera prior to arriving at a call for service; at the earliest opportunity, prior to any contact with a member of the public, and where that contact is for an investigative or enforcement purpose. The bodyworn camera will be turned off when the call for service or investigation is complete.

The OPP has conducted a comprehensive review of policies and procedures developed by our partner police agencies as it relates to the use and privacy impacts of BWCs. Procedures have been created to address potential privacy concerns and to ensure the security of the video once it has been recorded during the course of this study.

The OPP supports the implementation and use of tools or technologies that enable collecting better evidence, demonstrate greater accountability and transparency, and enhance public and officer safety in the communities we serve.



Action Plan

Half Load Restriction Stats

Total Hours Dedicated: 38
Total Vehicles Weighed: 41
Total PON tickets issued: 16

Southgate R.I.D.E. Hours

2021 YTD: 31.50

May: 14.25 June: 4.25

Southgate Foot Patrol Hours

2021 YTD: 3.5

May: 1 June: 0

Arrests - Impaired by Drugs

2021 YTD: 11

May: 1 June: 0

COVID-19 Related Occurrences

2021 YTD: 115

May: 17 June: 13

Calls for Service

2021 YTD: 5159

May: 534 June: 540

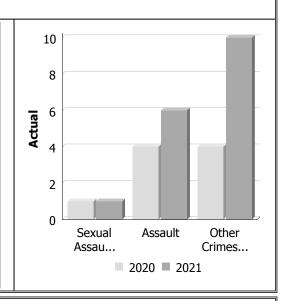
^{*}Some of the following statistics are not available for June

Police Services Board Report for Township of Southgate

Records Management System May to June - 2021

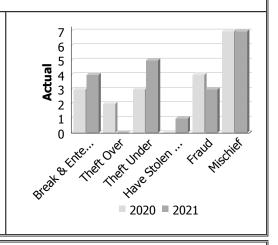
Violent Crime

| Violent Crime | | | | | | | | |
|----------------------------------|------|----------|-------------|------|---------------------|-------------|--|--|
| Actual | M | lay to . | June | Year | Year to Date - June | | | |
| | 2020 | 2021 | % Change | 2020 | 2021 | % Change | | |
| Murder | 0 | 0 | | 0 | 0 | 1 | | |
| Other Offences Causing Death | 0 | 0 | | 0 | 0 | ł | | |
| Attempted Murder | 0 | 0 | | 0 | 0 | 1 | | |
| Sexual Assault | 1 | 1 | 0.0% | 3 | 3 | 0.0% | | |
| Assault | 4 | 6 | 50.0% | 11 | 18 | 63.6% | | |
| Abduction | 0 | 0 | | 0 | 0 | | | |
| Robbery | 0 | 0 | | 0 | 0 | | | |
| Other Crimes Against a Person | 4 | 10 | 150.0% | 6 | 23 | 283.3% | | |
| Total | 9 | 17 | 88.9% | 20 | 44 | 120.0% | | |



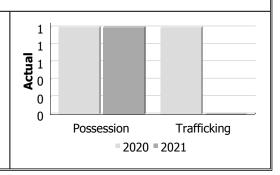
Property Crime

| Actual | N | 1ay to | June | Year to Date - June | | | |
|-------------------|------|--------|---------|---------------------|------|--------|--|
| | 2020 | 2021 | % | 2020 | 2021 | % | |
| | | | Change | | | Change | |
| Arson | 0 | 0 | | 0 | 0 | | |
| Break & Enter | 3 | 4 | 33.3% | 11 | 14 | 27.3% | |
| Theft Over | 2 | 0 | -100.0% | 14 | 6 | -57.1% | |
| Theft Under | 3 | 5 | 66.7% | 15 | 16 | 6.7% | |
| Have Stolen Goods | 0 | 1 | 1 | 0 | 3 | 1 | |
| Fraud | 4 | 3 | -25.0% | 14 | 6 | -57.1% | |
| Mischief | 7 | 7 | 0.0% | 16 | 14 | -12.5% | |
| Total | 19 | 20 | 5.3% | 70 | 59 | -15.7% | |



Drug Crime

| | I . | | _ | | | |
|----------------------------|------|--------|---------|------|--------|-----------|
| Actual | | May to | June | Year | to Dat | te - June |
| | 2020 | 2021 | % | 2020 | 2021 | % |
| | | | Change | | | Change |
| Possession | 1 | 1 | 0.0% | 1 | 1 | 0.0% |
| Trafficking | 1 | 0 | -100.0% | 2 | 0 | -100.0% |
| Importation and Production | 0 | 0 | | 0 | 0 | |
| Total | 2 | 1 | -50.0% | 3 | 1 | -66.7% |



Detachment: 6L - GREY BRUCE **Location code(s):** 6L10 - MARKDALE

Area code(s): 6083 - Dundalk, 6085 - Egremont, 6098 - Proton

Data source date:

2021/07/10

Root, Megan

Police Services Board Report for Township of Southgate

Records Management System May to June - 2021

| Clearance Rate | | | | | | | | | | | |
|-------------------------------------|---|-------|------------|-------|-------|------------|-------------------|--------|---|----------------------|--------|
| Clearance Rate | Clearance Rate May to June Year to Date - J | | | | | | | | | | |
| | 2020 | 2021 | Difference | 2020 | 2021 | Difference | 70% 60% 50% | | | | |
| Violent Crime | 44.4% | 76.5% | 32.0% | 55.0% | 79.6% | 24.6% | 40% | | | | |
| Property Crime | 15.8% | 20.0% | 4.2% | 18.6% | 18.6% | 0.1% | 20% 10% | | | | |
| Drug Crime | 0.0% | 0.0% | 0.0% | 0.0% | 0.0% | 0.0% | 0% [| Violer | - | Property | Total |
| Total (Violent, Property & Drug) | 23.3% | 47.5% | 24.2% | 26.6% | 46.3% | 19.7% | | Crim. | | Cri ■ 2020 ■ 2021 | (Viole |

Data contained within this report is dynamic in nature and numbers will change over time as the Ontario Provincial Police continue to investigate and solve crime.

Data Utilized

- Major Crimes
- Niche RMS All Offence Level Business Intelligence Cube

Detachment: 6L - GREY BRUCE **Location code(s):** 6L10 - MARKDALE

Area code(s): 6083 - Dundalk, 6085 - Egremont, 6098 - Proton

Data source date:

2021/07/10

Root, Megan



| | | | iviay | to June - | - 2021 | | | 2222 | |
|---|--|-------------------|-----------------|------------------|--------------------------------|-------------------|-----------------|------------------|--------------------------------|
| Billing Categorie | es | | | 2021 | | | | 2020 | |
| (Billing categories below do not match traditional crime groupings) | | May to June | Year to Date | Time Standard | Year To Date Weighted Hours | May to June | Year to Date | Time Standard | Year To Date Weighted Hours |
| Violent Criminal | Sexual Assault | 0 | 2 | 16.0 | 32.0 | 1 | 3 | 16.0 | 48.0 |
| Code | Assault With Weapon or Causing Bodily Harm-Level 2 | 3 | 5 | 16.0 | 80.0 | 0 | 0 | | 0.0 |
| | Assault-Level 1 | 3 | 14 | 16.0 | 224.0 | 4 | 10 | 16.0 | 160.0 |
| | Assault Peace Officer | 0 | 0 | | 0.0 | 0 | 1 | 16.0 | 16.0 |
| | Extortion | 0 | 0 | | 0.0 | 2 | 2 | 16.0 | 32.0 |
| | Criminal Harassment | 4 | 10 | 16.0 | 160.0 | 1 | 1 | 16.0 | 16.0 |
| | Indecent/Harassing Communications | 0 | 2 | 16.0 | 32.0 | 0 | 2 | 16.0 | 32.0 |
| | Utter Threats -Master code | 0 | 1 | 16.0 | 16.0 | 0 | 0 | | 0.0 |
| | Utter Threats to Person | 8 | 14 | 16.0 | 224.0 | 2 | 4 | 16.0 | 64.0 |
| | Total | 18 | 48 | 16.0 | 768.0 | 10 | 23 | 16.0 | 368.0 |
| Property Crime | Arson - Building | 0 | 0 | | 0.0 | 0 | 1 | 6.5 | 6.5 |
| Violations | Break & Enter | 5 | 15 | 6.5 | 97.5 | 3 | 15 | 6.5 | 97.5 |
| | Theft Over -master code | 0 | 0 | | 0.0 | 0 | 1 | 6.5 | 6.5 |
| | Theft Over - Farm Equipment | 0 | 1 | 6.5 | 6.5 | 0 | 0 | | 0.0 |
| | Theft Over - Trailers | 0 | 0 | | 0.0 | 1 | 1 | 6.5 | 6.5 |
| | Theft Over - Other Theft | 0 | 0 | | 0.0 | 0 | 2 | 6.5 | 13.0 |
| | Theft of - Mail | 0 | 0 | | 0.0 | 0 | 1 | 6.5 | 6.5 |
| | Theft of Motor Vehicle | 0 | 4 | 6.5 | 26.0 | 1 | 7 | 6.5 | 45.5 |
| | Theft of - Automobile | 0 | 0 | | 0.0 | 1 | 2 | 6.5 | 13.0 |
| | Theft of - Trucks | 0 | 0 | | 0.0 | 0 | 1 | 6.5 | 6.5 |
| | Theft of - Snow Vehicles | 0 | 1 | 6.5 | 6.5 | 0 | 1 | 6.5 | 6.5 |
| | Theft Under -master code | 0 | 3 | 6.5 | 19.5 | 0 | 0 | | 0.0 |
| | Theft under - Farm Agricultural Livestock | 0 | 0 | | 0.0 | 0 | 1 | 6.5 | 6.5 |
| | Theft Under - Construction Site | 3 | 3 | 6.5 | 19.5 | 1 | 2 | 6.5 | 13.0 |
| | Theft under - Other Theft | 4 | 9 | 6.5 | 58.5 | 2 | 7 | 6.5 | 45.5 |
| | Theft Under - Gasoline Drive-off | 2 | 5 | 6.5 | 32.5 | 2 | 4 | 6.5 | 26.0 |
| | Theft FROM Motor Vehicle Under \$5,000 | 0 | 1 | 6.5 | 6.5 | 0 | 5 | 6.5 | 32.5 |
| | Theft Under \$5,000 [SHOPLIFTING] | 0 | 0 | | 0.0 | 1 | 1 | 6.5 | 6.5 |
| | Possession of Stolen Goods over \$5,000 | 0 | 1 | 6.5 | 6.5 | 0 | 0 | | 0.0 |
| | Possession of Stolen Goods under \$5,000 | 1 | 2 | 6.5 | 13.0 | 0 | 0 | | 0.0 |
| | Fraud -Master code | 0 | 0 | | 0.0 | 1 | 2 | 6.5 | 13.0 |



| | | , | iviay | to June - | 2021 | | | | |
|--------------------------------|---|-------------------|-----------------|------------------|--------------------------------|-------------------|-----------------|------------------|--------------------------------|
| Billing Categorie | ic. | | | 2021 | | | | 2020 | |
| | pelow do not match traditional | May to June | Year to Date | Time Standard | Year To Date Weighted Hours | May to June | Year to Date | Time Standard | Year To Date Weighted Hours |
| Property Crime Violations | Fraud - False Pretence < = \$5,000 | 0 | 1 | 6.5 | 6.5 | 0 | 1 | 6.5 | 6.5 |
| | Fraud - Fraud through mails | 0 | 0 | | 0.0 | 0 | 1 | 6.5 | 6.5 |
| | Fraud -Money/property/ security <= \$5,000 | 3 | 4 | 6.5 | 26.0 | 1 | 4 | 6.5 | 26.0 |
| | Fraud - Transportation | 0 | 1 | 6.5 | 6.5 | 0 | 0 | | 0.0 |
| | Fraud - Other | 0 | 2 | 6.5 | 13.0 | 2 | 8 | 6.5 | 52.0 |
| | Identity Fraud | 0 | 0 | | 0.0 | 0 | 1 | 6.5 | 6.5 |
| | Mischief - master code | 6 | 11 | 6.5 | 71.5 | 7 | 12 | 6.5 | 78.0 |
| | Mischief [Graffiti - Non Gang Related] | 0 | 0 | | 0.0 | 0 | 1 | 6.5 | 6.5 |
| | Interfere with lawful use, enjoyment of property | 1 | 2 | 6.5 | 13.0 | 0 | 2 | 6.5 | 13.0 |
| | Property Damage | 1 | 6 | 6.5 | 39.0 | 1 | 1 | 6.5 | 6.5 |
| | Total | 26 | 72 | 6.5 | 468.0 | 24 | 85 | 6.5 | 552.5 |
| Other Criminal Code Violations | Offensive Weapons- Possession of Weapons | 2 | 3 | 7.8 | 23.4 | 1 | 1 | 7.8 | 7.8 |
| (Excluding traffic) | Offensive Weapons-Other Offensive Weapons | 0 | 0 | | 0.0 | 1 | 1 | 7.8 | 7.8 |
| | Offensive Weapons-Other Weapons Offences | 0 | 0 | | 0.0 | 1 | 1 | 7.8 | 7.8 |
| | Bail Violations - Fail To Comply | 3 | 24 | 7.8 | 187.2 | 2 | 8 | 7.8 | 62.4 |
| | Bail Violations - Recognizance | 0 | 1 | 7.8 | 7.8 | 0 | 0 | | 0.0 |
| | Disturb the Peace | 2 | 2 | 7.8 | 15.6 | 0 | 3 | 7.8 | 23.4 |
| | Indecent acts -Other | 0 | 0 | | 0.0 | 1 | 1 | 7.8 | 7.8 |
| | Indecent acts -exposure to person under 14 | 0 | 1 | 7.8 | 7.8 | 0 | 0 | | 0.0 |
| | Child Pornography -Print/ publish child pornography | 0 | 0 | | 0.0 | 0 | 1 | 7.8 | 7.8 |
| | Obstruct Public Peace Officer | 0 | 1 | 7.8 | 7.8 | 0 | 0 | | 0.0 |
| | Trespass at Night | 0 | 1 | 7.8 | 7.8 | 0 | 0 | | 0.0 |
| | Breach of Probation | 2 | 4 | 7.8 | 31.2 | 2 | 2 | 7.8 | 15.6 |
| | Offensive Weapons- Careless use of firearms | 0 | 0 | | 0.0 | 1 | 1 | 7.8 | 7.8 |
| | Disturb religious meeting | 0 | 0 | | 0.0 | 0 | 1 | 7.8 | 7.8 |
| | Possession of Burglary Tools | 0 | 1 | 7.8 | 7.8 | 0 | 0 | | 0.0 |
| | Total | 9 | 38 | 7.8 | 296.4 | 9 | 20 | 7.8 | 156.0 |
| Drug Possession | Possession Other Controlled Drugs and Substance Act | 1 | 1 | 6.5 | 6.5 | 1 | 1 | 6.5 | 6.5 |
| | Drug related occurrence | 1 | 1 | 6.5 | 6.5 | 0 | 1 | 6.5 | 6.5 |



| | | | iviay | 2021 | LUZI | | | 2020 | |
|---|--|-------------------|-----------------|------------------|--------------------------------|-------------------|-----------------|------------------|--------------------------------|
| Billing Categories (Billing categories & crime groupings) | es pelow do not match traditional | May to June | Year to Date | Time Standard | Year To Date Weighted Hours | May to June | Year to Date | Time Standard | Year To Date Weighted Hours |
| Drug Possession | Total | 2 | 2 | 6.5 | 13.0 | 1 | 2 | 6.5 | 13.0 |
| Drugs | Trafficking Cocaine | 0 | 0 | | 0.0 | 1 | 2 | 45.9 | 91.8 |
| | Total | 0 | 0 | | 0.0 | 1 | 2 | 45.9 | 91.8 |
| Statutes & Acts | Landlord/Tenant | 6 | 27 | 3.4 | 91.8 | 1 | 5 | 3.4 | 17.0 |
| | Mental Health Act | 3 | 7 | 3.4 | 23.8 | 0 | 8 | 3.4 | 27.2 |
| | Mental Health Act - No contact with Police | 0 | 1 | 3.4 | 3.4 | 0 | 0 | | 0.0 |
| | Mental Health Act - Attempt Suicide | 0 | 0 | | 0.0 | 1 | 2 | 3.4 | 6.8 |
| | Mental Health Act - Threat of Suicide | 2 | 4 | 3.4 | 13.6 | 1 | 7 | 3.4 | 23.8 |
| | Mental Health Act - Voluntary Transport | 1 | 1 | 3.4 | 3.4 | 0 | 2 | 3.4 | 6.8 |
| | Mental Health Act - Placed on Form | 1 | 3 | 3.4 | 10.2 | 0 | 0 | | 0.0 |
| | Custody Dispute | 0 | 0 | | 0.0 | 0 | 1 | 3.4 | 3.4 |
| | Trespass To Property Act | 1 | 7 | 3.4 | 23.8 | 4 | 11 | 3.4 | 37.4 |
| | Family Law Act -Custody/ Access order | 0 | 1 | 3.4 | 3.4 | 0 | 0 | | 0.0 |
| | Total | 14 | 51 | 3.4 | 173.4 | 7 | 36 | 3.4 | 122.4 |
| Operational | Animal Bite | 1 | 1 | 3.6 | 3.6 | 0 | 0 | | 0.0 |
| | Animal Stray | 0 | 1 | 3.6 | 3.6 | 2 | 6 | 3.6 | 21.6 |
| | Animal Injured | 2 | 2 | 3.6 | 7.2 | 0 | 0 | | 0.0 |
| | Animal - Other | 0 | 1 | 3.6 | 3.6 | 1 | 2 | 3.6 | 7.2 |
| | Animal - Dog Owners Liability Act | 1 | 1 | 3.6 | 3.6 | 0 | 0 | | 0.0 |
| | Domestic Disturbance | 20 | 57 | 3.6 | 205.2 | 18 | 57 | 3.6 | 205.2 |
| | Suspicious Person | 11 | 25 | 3.6 | 90.0 | 16 | 34 | 3.6 | 122.4 |
| | Phone -Nuisance - No Charges Laid | 1 | 3 | 3.6 | 10.8 | 0 | 3 | 3.6 | 10.8 |
| | Phone -Other - No Charges Laid | 0 | 1 | 3.6 | 3.6 | 2 | 3 | 3.6 | 10.8 |
| | Text- related Incident (Texting) | 1 | 1 | 3.6 | 3.6 | 0 | 1 | 3.6 | 3.6 |
| | Fire - Building | 1 | 4 | 3.6 | 14.4 | 0 | 1 | 3.6 | 3.6 |
| | Fire - Vehicle | 0 | 0 | | 0.0 | 2 | 3 | 3.6 | 10.8 |
| | Fire - Other | 2 | 4 | 3.6 | 14.4 | 0 | 1 | 3.6 | 3.6 |
| | Insecure Condition -Master code | 0 | 0 | | 0.0 | 0 | 2 | 3.6 | 7.2 |
| | Missing Person 12 & older | 0 | 3 | 3.6 | 10.8 | 1 | 2 | 3.6 | 7.2 |
| | Missing Person Located 12 & older | 2 | 4 | 3.6 | 14.4 | 2 | 3 | 3.6 | 10.8 |
| | Noise Complaint -Master code | 22 | 25 | 3.6 | 90.0 | 7 | 15 | 3.6 | 54.0 |



| Dilling Catago | wi | | | 2021 | | | | 2020 | |
|--|--|-------------------|-----------------|------------------|--------------------------------|-------------------|-----------------|------------------|--------------------------------|
| Billing Catego (Billing categorie crime groupings) | s below do not match traditional | May to June | Year to Date | Time Standard | Year To Date Weighted Hours | May to June | Year to Date | Time Standard | Year To Date Weighted Hours |
| Operational | Noise Complaint - Residence | 0 | 1 | 3.6 | 3.6 | 0 | 3 | 3.6 | 10.8 |
| | Noise Complaint - Animal | 0 | 0 | | 0.0 | 1 | 1 | 3.6 | 3.6 |
| | Noise Complaint - Others | 1 | 1 | 3.6 | 3.6 | 0 | 0 | | 0.0 |
| | Accident - non-MVC -Master code | 1 | 2 | 3.6 | 7.2 | 1 | 3 | 3.6 | 10.8 |
| | Accident - non-MVC - Industrial | 0 | 1 | 3.6 | 3.6 | 0 | 0 | | 0.0 |
| | Found Property -Master code | 2 | 4 | 3.6 | 14.4 | 1 | 4 | 3.6 | 14.4 |
| | Lost Property -Master code | 1 | 3 | 3.6 | 10.8 | 1 | 2 | 3.6 | 7.2 |
| | Lost License Plate | 0 | 0 | | 0.0 | 2 | 2 | 3.6 | 7.2 |
| | Lost-Personal Accessories | 0 | 1 | 3.6 | 3.6 | 0 | 0 | | 0.0 |
| | Lost-Household Property | 0 | 0 | | 0.0 | 0 | 1 | 3.6 | 3.6 |
| | Lost-Others | 0 | 0 | | 0.0 | 0 | 2 | 3.6 | 7.2 |
| | Sudden Death - Suicide | 0 | 1 | 3.6 | 3.6 | 0 | 1 | 3.6 | 3.6 |
| | Sudden Death - Natural Causes | 2 | 4 | 3.6 | 14.4 | 0 | 1 | 3.6 | 3.6 |
| | Sudden Death - Apparent Overdose-Overdose | 1 | 1 | 3.6 | 3.6 | 0 | 0 | | 0.0 |
| | Suspicious Vehicle | 7 | 20 | 3.6 | 72.0 | 5 | 16 | 3.6 | 57.6 |
| | Trouble with Youth | 2 | 6 | 3.6 | 21.6 | 5 | 7 | 3.6 | 25.2 |
| | Vehicle Recovered - Automobile | 0 | 0 | | 0.0 | 1 | 3 | 3.6 | 10.8 |
| | Vehicle Recovered - Trucks | 1 | 3 | 3.6 | 10.8 | 1 | 1 | 3.6 | 3.6 |
| | Vehicle Recovered - Snow Vehicles | 0 | 1 | 3.6 | 3.6 | 0 | 0 | | 0.0 |
| | Vehicle Recovered - All Terrain Veh | 1 | 1 | 3.6 | 3.6 | 0 | 0 | | 0.0 |
| | Vehicle Recovered - Farm Vehicles | 0 | 1 | 3.6 | 3.6 | 0 | 0 | | 0.0 |
| | Vehicle Recovered - Other | 0 | 0 | | 0.0 | 1 | 1 | 3.6 | 3.6 |
| | Unwanted Persons | 3 | 6 | 3.6 | 21.6 | 4 | 8 | 3.6 | 28.8 |
| | Neighbour Dispute | 6 | 21 | 3.6 | 75.6 | 8 | 27 | 3.6 | 97.2 |
| | By-Law -Master code | 1 | 2 | 3.6 | 7.2 | 0 | 0 | | 0.0 |
| | Noise By-Law | 0 | 1 | 3.6 | 3.6 | 0 | 0 | | 0.0 |
| | Other Municipal By-Laws | 2 | 5 | 3.6 | 18.0 | 2 | 2 | 3.6 | 7.2 |
| | Traffic By-Law | 0 | 3 | 3.6 | 10.8 | 1 | 1 | 3.6 | 3.6 |
| | Overdose/Suspected Overdose | 1 | 1 | 3.6 | 3.6 | 0 | 0 | | 0.0 |
| | Assist Fire Department | 3 | 7 | 3.6 | 25.2 | 0 | 1 | 3.6 | 3.6 |
| | Assist Public | 35 | 70 | 3.6 | 252.0 | 18 | 36 | 3.6 | 129.6 |
| | Family Dispute | 7 | 27 | 3.6 | 97.2 | 17 | 38 | 3.6 | 136.8 |



Township of Southgate May to June - 2021

| Billing Categor | rios | | | 2021 | | | | 2020 | |
|-----------------|---|-------------------|-----------------|------------------|--------------------------------|-------------------|-----------------|------------------|--------------------------------|
| | s below do not match traditional | May to June | Year to Date | Time Standard | Year To Date Weighted Hours | May to June | Year to Date | Time Standard | Year To Date Weighted Hours |
| Operational | Total | 141 | 327 | 3.6 | 1,177.2 | 120 | 294 | 3.6 | 1,058.4 |
| Operational2 | False Holdup Alarm- Accidental Trip | 0 | 0 | | 0.0 | 1 | 1 | 1.3 | 1.3 |
| | False Alarm -Others | 16 | 29 | 1.3 | 37.7 | 3 | 17 | 1.3 | 22.1 |
| | Keep the Peace | 13 | 28 | 1.3 | 36.4 | 9 | 20 | 1.3 | 26.0 |
| | 911 call / 911 hang up | 3 | 10 | 1.3 | 13.0 | 5 | 14 | 1.3 | 18.2 |
| | 911 call - Dropped Cell | 2 | 7 | 1.3 | 9.1 | 5 | 11 | 1.3 | 14.3 |
| | Total | 34 | 74 | 1.3 | 96.2 | 23 | 63 | 1.3 | 81.9 |
| Traffic | MVC (MOTOR VEHICLE COLLISION) -Master code | 0 | 1 | 3.4 | 3.4 | 0 | 0 | | 0.0 |
| | MVC - Personal Injury (MOTOR VEHICLE COLLISION) | 7 | 10 | 3.4 | 34.0 | 0 | 3 | 3.4 | 10.2 |
| | MVC - Prop. Dam. Non Reportable | 6 | 15 | 3.4 | 51.0 | 2 | 12 | 3.4 | 40.8 |
| | MVC - Prop. Dam. Reportable (MOTOR VEHICLE COLLISION) | 13 | 35 | 3.4 | 119.0 | 10 | 29 | 3.4 | 98.6 |
| | MVC - Prop. Dam. Failed to Remain (MOTOR VEHICLE COLLISION) | 2 | 3 | 3.4 | 10.2 | 1 | 1 | 3.4 | 3.4 |
| | MVC - Pers. Inj. Failed To Remain (MOTOR VEHICLE COLLISION) | 1 | 2 | 3.4 | 6.8 | 0 | 0 | | 0.0 |
| | Total | 29 | 66 | 3.4 | 224.4 | 13 | 45 | 3.4 | 153.0 |
| Total | | 273 | 678 | | 3,216.6 | 216.6 208 570 | | | 2,597.0 |

Note to Detachment Commanders:

- The content of each report is to be shared by the Detachment Commander <u>only</u> with the municipality for which it was generated. The municipality may treat this as a public document and distribute it as they wish.
- All data is sourced from the Niche RMS application. Included are 'reported' occurrences (actuals and unfounded occurrences) for 'billable' occurrences ONLY. Data is refreshed on a weekly basis.
- The Traffic category includes motor vehicle collision (MVC) occurrences entered into Niche (UCR code 8521). MVCs are NOT sourced from the eCRS application for this report.
- Only the primary violation is counted within an occurrence.
- Time standards displayed are for the 2021 billing period.

Note to Municipalities:

- Data contained within this report is dynamic in nature and numbers will change over time as the Ontario Provincial Police continues to investigate and solve crime.
- This report is NOT to be used for crime trend analysis as not all occurrences are included.
- Data groupings within this report do not match traditional crime groupings seen in other public reports such as the OPP Police Services Board reports or Statistics Canada reporting.

Updated: Friday, June 18, 2021 - Current Period: 1999/12/31

6L - GREY BRUCE 2021 All Offence Hours of Day All Offence Days of Week All Offence Months All Coverage Types Traffic Charges (Big 4) - PSB Report All Offence Act Part Types All Courts All Badges All License Plate Location All Offender Gender All Offender Age Group All Date Added All Prior Offence Date MEASURES

| Offeno | e Count as values | Speeding | Seatbelt | Impaired | Distracted | Traffic Charges (Big 4) - PSB Report |
|----------|--------------------|----------|----------|----------|------------|--------------------------------------|
| 2021 Q 1 | January | 81 | 0 | 20 | 1 | 102 |
| | February | 87 | 2 | 9 | 1 | 99 |
| | March | 146 | 2 | 11 | 4 | 163 |
| | April | 0 | 0 | 0 | 0 | 0 |
| | May | 0 | 0 | 0 | 0 | 0 |
| | June | 0 | 0 | 0 | 0 | 0 |
| | July | 0 | 0 | 0 | 0 | 0 |
| | August | 0 | 0 | 0 | 0 | 0 |
| | September | 0 | 0 | 0 | 0 | 0 |
| | October | 0 | 0 | 0 | 0 | 0 |
| | November | 0 | 0 | 0 | 0 | 0 |
| | December | 0 | 0 | 0 | 0 | 0 |
| | All Offence Months | 314 | 4 | 40 | 6 | 364 |
| 2021 Q 2 | January | 0 | 0 | 0 | 0 | 0 |
| | February | 0 | 0 | 0 | 0 | 0 |

Updated: Friday, June 18, 2021 - Current Period: 1999/12/31

6L - GREY BRUCE 2021 All Offence Hours of Day All Offence Days of Week All Offence Months All Coverage Types Traffic Charges (Big 4) - PSB Report All Offence Act Part Types All Courts All Badges All License Plate Location All Offender Gender All Offender Age Group All Date Added All Prior Offence Date MEASURES

| Offeno | e Count as values | Speeding | Seatbelt | Impaired | Distracted | Traffic Charges (Big 4) - PSB Report |
|----------|--------------------|----------|----------|----------|------------|--------------------------------------|
| 2021 Q 2 | March | 0 | 0 | 0 | 0 | 0 |
| | April | 86 | 4 | 10 | 6 | 106 |
| | May | 80 | 2 | 2 | 0 | 84 |
| | June | 0 | 0 | 0 | 0 | 0 |
| | July | 0 | 0 | 0 | 0 | 0 |
| | August | 0 | 0 | 0 | 0 | 0 |
| | September | 0 | 0 | 0 | 0 | 0 |
| | October | 0 | 0 | 0 | 0 | 0 |
| | November | 0 | 0 | 0 | 0 | 0 |
| | December | 0 | 0 | 0 | 0 | 0 |
| | All Offence Months | 166 | 6 | 12 | 6 | 190 |
| 2021 | | 480 | 10 | 52 | 12 | 554 |

Updated: Friday, June 18, 2021 - Current Period: 1999/12/31

6L - GREY BRUCE 2021 All Offence Hours of Day All Offence Days of Week All Offence Months All Coverage Types CC_Provincial Statutes All Offence Act Part Types All Courts All Badges All License Plate Location All Offender Gender All Offender Age Group All Date Added All Prior Offence

Date MEASURES

| Offence Count as values | | НТА | CC-Traffic (Revised) | CC-Non-Traffic (Revised) | LLA | Other | CC_Provincial Statutes |
|-------------------------|--------------------|-----|----------------------|--------------------------|-----|-----------|------------------------|
| 2021 Q 1 | January | 140 | 29 | 158 | 6 | 53 | 386 |
| | February | 136 | 17 | 116 | 4 | 45 | 318 |
| | March | 209 | 18 | 129 | 4 | 42 | 402 |
| | All Offence Months | 485 | 64 | 403 | 14 | 140 | 1,106 |
| 2021 Q 2 | April | 164 | 13 | 87 | 2 | <i>52</i> | 318 |
| | May | 110 | 3 | 60 | 1 | 26 | 200 |
| | All Offence Months | 274 | 16 | 147 | 3 | <i>78</i> | 518 |
| 2021 | | 759 | 80 | 550 | 17 | 218 | 1,624 |

Zero suppression rows and columns. Suppression options applied: zero values, division by zero, missing values, overflow values.

Thursday, July 15, 2021

Traffic File Control Register

Report Period: 03-MAY-2021 thru 30-JUN-2021

Report Criteria --> Detachment Code starting with {6L00} Report Type equals {*} Incident Type equals {*}

| Incident | Self- Incident Reported | Location | Jurisdiction | RdHwy Intersection | Incident Type | Primary Cause | Report Type |
|-----------|----------------------------|--|---------------|-----------------------|----------------------|-------------------------------|------------------|
| 04-May-21 | 8:40 No | GREY ROAD 23 | SOUTHGATE TWP | southgate road 26 | Non-Fatal Injury | Improper turn | Motor Vehicle |
| 08-May-21 | 15:13 No | BRADLEY | SOUTHGATE TWP | GREY | Non-Fatal Injury | Pedestrian | Motor Vehicle |
| 11-May-21 | 17:51 No | SOUTHGATE ROAD 22 | SOUTHGATE TWP | SOUTHGATE SRD 13 | Fatal Injury | Fail to Share | Motor Vehicle |
| 11-May-21 | 9:13 No | GREY ROAD 9 | SOUTHGATE TWP | HIGHWAY 6 | Property Damage Only | Other | Motor Vehicle |
| 14-May-21 | 9:10 No | SOUTHGATE SRD 49 | SOUTHGATE TWP | GREY ROAD 9 | Non-Fatal Injury | Unknown | Motor Vehicle |
| 15-May-21 | 10:15 No | GREY ROAD 109 | SOUTHGATE TWP | SOUTHGATE ROAD 12 | Property Damage Only | Unknown | Motor Vehicle |
| 20-May-21 | 20:00 No | SOUTHGATE ROAD 04 | SOUTHGATE TWP | southgate sideroad 13 | Property Damage Only | Inattentive driver | Motor Vehicle |
| 22-May-21 | 11:25 No | GREY ROAD 8 | SOUTHGATE TWP | SOUTHGATE ROAD 12 | Property Damage Only | Animal - Wild or Domestic | Motor Vehicle |
| 22-May-21 | 0:25 No | Private Property - 184062 Grey Road 9, Southgate | SOUTHGATE TWP | | Non-Fatal Injury | Unknown | Off-Road Vehicle |
| 19-May-21 | 22:50 No | 9 GREY ROAD 9 | SOUTHGATE TWP | Grey Road 109 | Property Damage Only | Animal - Wild or Domestic | Motor Vehicle |
| 24-May-21 | 11:35 No | MAIN | SOUTHGATE TWP | HIGHWAY 10 | Non-Fatal Injury | Failed to yield right of way | Motor Vehicle |
| 31-May-21 | 17:25 No | DUNDALK ST | SOUTHGATE TWP | | Property Damage Only | Inattentive driver | Motor Vehicle |
| 31-May-21 | 7:56 No | MAIN | SOUTHGATE TWP | ALICE | Non-Fatal Injury | Inattentive driver | Motor Vehicle |
| 03-Jun-21 | 5:45 No | SOUTHGATE SRD 03 | SOUTHGATE TWP | GREY ROAD 14 | Property Damage Only | Animal - Wild or Domestic | Motor Vehicle |
| 08-Jun-21 | 20:00 No | SOUTHGATE SRD 49 | SOUTHGATE TWP | Southgate Road 24 | Property Damage Only | Animal - Wild or Domestic | Motor Vehicle |
| 08-Jun-21 | 17:34 No | GREY ROAD 14 | SOUTHGATE TWP | SOUTHGATE ROAD 04 | Non-Fatal Injury | Failed to yield right of way | Motor Vehicle |
| 09-Jun-21 | 14:49 No | 10 Private Parking Lot | SOUTHGATE TWP | | Property Damage Only | Improper turn | Motor Vehicle |
| 12-Jun-21 | 18:39 No | SOUTHGATE ROAD 08 | SOUTHGATE TWP | | Non-Fatal Injury | Speed too fast for conditions | Off-Road Vehicle |
| 14-Jun-21 | 5:30 No | GREY ROAD 8 | SOUTHGATE TWP | GREY ROAD 9 | Property Damage Only | Animal - Wild or Domestic | Motor Vehicle |
| 20-Jun-21 | 10:40 No | MAIN | SOUTHGATE TWP | SINCLAIR | Non-Fatal Injury | Inattentive driver | Motor Vehicle |
| 23-Jun-21 | 20:17 No | GREY ROAD 9 | SOUTHGATE TWP | GOODFELLOW | Non-Fatal Injury | Animal - Wild or Domestic | Motor Vehicle |
| 29-Jun-21 | 12:32 No | SOUTHGATE ROAD 24 | SOUTHGATE TWP | southgate sideroad 07 | Property Damage Only | Lost control | Motor Vehicle |
| 30-Jun-21 | 12:52 No | SOUTHGATE SRD 49 | SOUTHGATE TWP | GREY ROAD 9 | Property Damage Only | Animal - Wild or Domestic | Motor Vehicle |
| 25-Jun-21 | 17:09 No | GREY ROAD 9 | SOUTHGATE TWP | HIGHWAY 10 | Property Damage Only | Speed excessive | Motor Vehicle |
| 29-Jun-21 | 11:25 No | MAIN | SOUTHGATE TWP | artemesia street s | Property Damage Only | Failed to yield right of way | Motor Vehicle |
| 23-Jun-21 | 12:00 No | GREY ROAD 9 | SOUTHGATE TWP | SOUTHGATE SRD 07 | Property Damage Only | Animal - Wild or Domestic | Motor Vehicle |